

CONQUER THE ELEMENTS MORE. ELAN 350



an in

DUNTO

WWW.ELANSPORTS.COM

350





Namely more speed for less effort.

ROB HUMPHREYS ELAN 350'S DESIGNER

J

The Open-class inspired Elan 350 has once again consolidated Elan's reputation as a builder of exciting performance-cruising sailing yachts, where neither performance, nor the cruising capabilites are left to compromise.

Its wide transom, twin-rudder arrangement and chined hull deliver excellent control even at high heel angles. Her T-shaped keel ensures a lower centre of gravity and improved righting movement, which in turn reduces displacement. At the end it all adds up to an exhilarating sailing performance, which one expects on much bigger boats. Maybe the best feature yet is how effortless she is to sail, even in challenging conditions.

The powerful aft quarters that gives the Elan 350 her power and pace also engenders her with an unrivalled cruising accommodation, with a really spacious aft cabin, generous heads compartment and an aft stowage locker. Her sailing capabilities and comfortable interior will definitely be the envy of many larger cruising yachts. The Elan 350 will definitely put a big grin on every sailing enthusiast's face.





350

The Elan 350 delivers tons of fun at significantly less effort. Developed to satisfy diverse modes of sailing, from shorthanded sailing to crewed racing or family cruising, she does it all amazingly easy. Her main design feature, the twin rudders, broad stern and chined hull all work hand-in-hand towards different goals - sparkling performance, improved stability, excellent control and comfortable interior. Simply put, she delivers exuberant performance with such ease, you will want to sail her harder, such is the level of control delivered by her chines and twin-rudder arrangement.

RACING-DRIVEN DESIGN, EASY-HANDLING CONTROL.

CHINED HULL The chines on Elan 350's hull

boost the boat's tracking ability at speed and clean off the wake, giving the boat improved high speed capability and control.

101

FIDE

I CAN'T REMEMBER THE LAST TIME I'VE HAD THIS MUCH FUN AFLOAT BEFORE! TOBY HODGES, YACHTING WORLD





CROSS-OVER STEERING SYSTEM

The unique combination of twin rudders and two steering wheels offers an excellent steering precision and easy handling in all weather conditions.

TWIN RUDDERS Elan 350's broad stern allows

for an increased form stability and power integrating well with the twin-rudder arrangement and delivering excellent control even at high heel angles.

BOWSPRIT The retractable bowsprit brings an efficient asymmetric setting, bringing the rig's centre of effort forward to enhance control at high speed.

PLENTPLOF SPACE, FROM SKIPPERS MEETINGS TO FRIENDS' GATHERINGS.

After sailing there is plenty of space below deck for the satisified crew. Elan 350's wide beam offers a comfortable 2-cabin layout, from the bright, social saloon, to the well-equipped galley or the generous head compartment. The spacious navstation on starboard will offer plenty of space for planning the regattatactics or finding the next mooring. The L-shaped galley on portside is well-equipped and functional, with ample storage solutions. The 3-cabin layout offers another aft cabin, accommodating 2 more crew, but without any compromise to their comfort.

.

A clever weight-reducing feature is the possibility to remove the saloon, galley and cabin cabinets for even better racing performance. (Available as an option).

C



A BOXY, ANGULAR, AGGRESIVE, MEAN-LOOKING MACHINE, THE ELAN 350 IS A MODERN TAKE ON THE 35FT PERFORMANCE CRUISER. **YACHTING WORLD**



GALLEY The L-shaped galley is well equipped and functional, the ideal solution for cooking and food preparation.





ADAPTABLE SALOON TABLE The saloon table can be lowered to ensure the passage forward or more space around the settee. When the table is set, a welcoming social space is created.



NAV STATION The navstation on starboard offers plenty of space for paper charts storage under the table and additional stowage under the seat.

The thinking behind interior development took in consideration casual family crusing vacations, as well as serious racing - the forecabin features a clever gennaker storage under the berth. The aft cabin is significantly more spacious considering the length of the boat, thanks to her broad stern, in both, the 2- or 3-cabin layout. The bright head compartment with shower, found on starboard, is complete with a wet locker and drain.

All in all, the interior complements perfectly the outside features of this exciting boat, making it a fun expirence to sail, race or cruise.

FUNCTIONAL DURING THE RACE, COMFORTABLE AFTER.





AFT CABIN The aft cabin exploits well the boat's broad transom, as it is bigger in comparison to cabins in boats of similar lengths.



A MULTIPLE-PURPOSE DESIGN, THE ELAN 350 DELIVERS PURE JOY, NO MATTER HOW YOU USE IT.



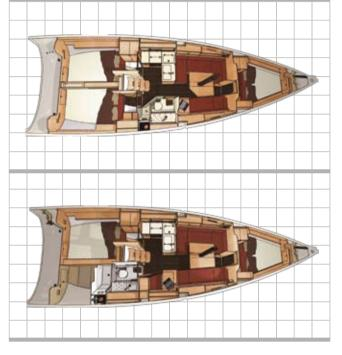


FORECABIN STORAGE The forecabin features a generous storage solution under the berth, suitable for a gennaker or other items.

HEAD COMPARTMENT The head department is bright, features a wet locker with drain and ample storage.

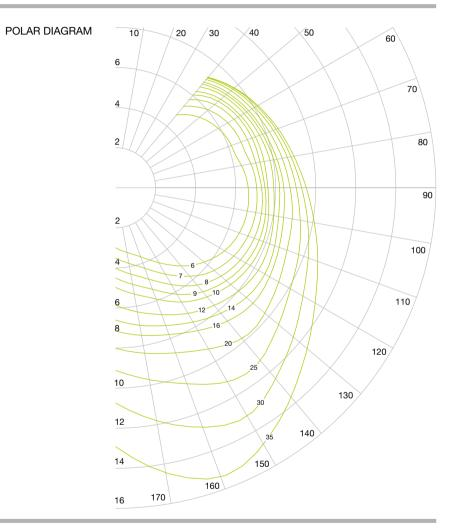
350

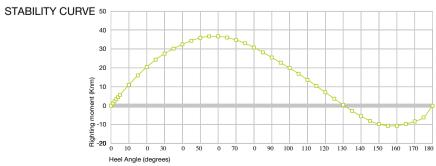
TECHNICAL CHARACTERISTICS



LENGTH OVERALI	L	10,60 m
HULL LENGTH		10,60 m
LENGTH AT WATE	RLINE	10,10 m
BEAM		3,50 m
DRAFT		2,15 / 2,35 m
DISPLACEMENT		5.350 kg
BALLAST		1385 / 1300 kg
WATER CAPACITY	(175 I
FUEL CAPACITY		75
ENGINE		30 HP
MAINSAIL		35,91 m²
GENOA		29,68 m ²
GENNAKER		110 m ²
I		13,77 m
J		4,029 m
Р		13,49 m
E		4,63 m
BOAT DESIGN CA	TEGORY CE	A
DESIGN	Humphreys Yacht Design & Elan Design Team	

PERFORMANCE CHARACTERISTICS





ELAN d.o.o.

Begunje 1 4275 Begunje na Gorenjskem Slovenia

sail@elan.si www.elansports.com All measurements, images and illustrations are approximate and provided for information only. Elan d.o.o. reserves the right to modify or improve specifications without prior notice.

Photo: Mediaspeed, Jana Pines, Simon Plestenjak Dedign: GIGODESIGN